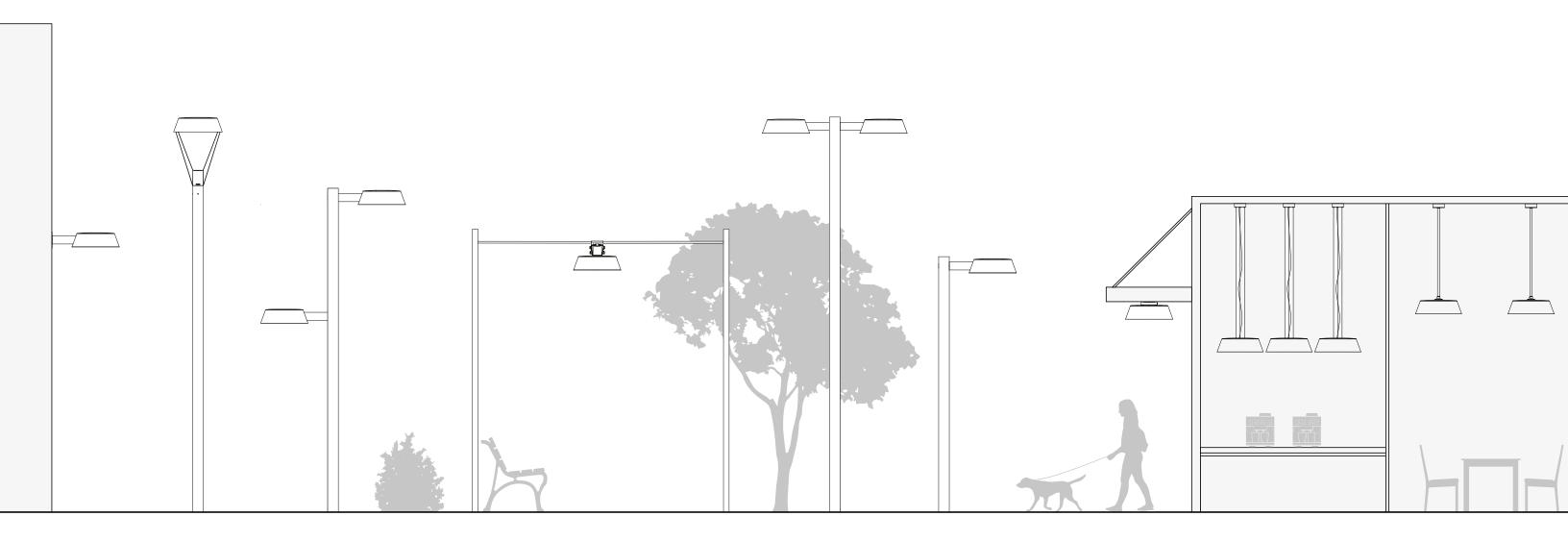


### **CLERMONT**

UNIVERSAL ATTRACTION

# EVERYWHERE YOU NEED TO BE


Clermont blurs the lines between outdoor and indoor luminaires. A curb to cube family approach puts the focus on a variety of mounting options to cover a range of exterior and interior lighting needs. From roadways to pathways, public parks to university campuses, parking lots to lobbies, Clermont has you covered. Mix and match lighting requirements with a consistent design aesthetic – outdoors and in.



### BLEND IN -STAND OUT

Clermont's soft, curved lines are clean, elegant, timeless. The classic, geometric form is shaped for design for a variety of mounting options across limitless exterior and interior applications. With no visible screws or bolts, its charm lies in its simple sophistication, blending in while adding a presence.





### **ICONIC BY DESIGN**

Clermont's beveled silhouette has broad appeal and is right at home in public spaces. Choose glare-managing comfort optics for exterior applications when pedestrian needs are the priority, or to ensure occupant comfort in interior spaces. A high-output option is available for enhanced street and area illumination.

### **VISUAL COMFORT**



Visual comfort for indoor or

### PERFORMANCE OPTIC






# better glare control

# WARM & INVITING

Clermont's optics create soft and comforting illumination. Its geometry optimizes the spread of light, acting as a reflector to evenly cast shadow-free light onto the curved interior surface. The result is a feeling of warmth and depth, indoors or out.





# STREET SMARTS

Clermont's performance optics enhance visibility and reduce dark zones. Delivering up to 18,442 lumens, in a slick, street-savvy design, Clermont's street and area lighting makes its presence felt in public spaces, sidewalks, parking lots, or outdoor plazas.



# ADVANCED PERFORMANCE

Clermont's advanced performance optical system features high performance micro-optics organized to create a uniformly illuminated surface.
With four standard IES distribution types, Clermont's performance optics direct precise light exactly where required.



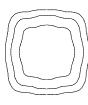
**TYPE II** 



TYPE III



**TYPE IV** 



**TYPE V** 



# AN INVITATION INDOORS

Carrying the design aesthetic indoors, Clermont luminaires beckon everyone to come inside, whether it's a reception area, hotel lobby, or office. The inviting illumination envelops, transforming big spaces with a welcoming ambiance that encourages people to connect.



# MOUNTING OPTIONS

Clermont offers the complete family approach and puts the focus on a vast variety of mounting options offered in both visual comfort and performance optics.

Select the combination that best meets your exterior or interior needs.





# FEATURES, OPTIONS & FINISHES

### STANDARD FINISHES

With our in-house powder coating experience, we offer numerous standard finishes and can color match custom colors allowing your vision to come to life.



- Indoor and outdoor
- 2 light engines available
- 7 mounting options available
- Performance engine up to 18,442 lumens
- Comfort engine up to 5,604 lumens
- Type II-III-IV-V distributions available
- 2700K, 3000K, 3500K and 4000K CCT

- Surge protector
- Fuse safety
- House side shield
- 347V
- Integrated emergency battery pack
- Tunable white
- Lifetime beyond 60,000 hours
- Available with nLight® option







### **CLERMONT**

260 Labrosse, Pointe Claire QC H9R 5L5

514-683-3883 1-866-586-4647

info@luminis.com

**LUMINIS.COM**